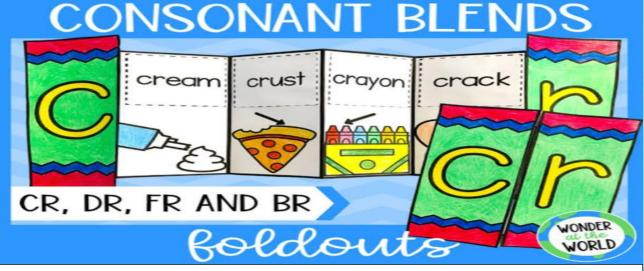


Dear parents,

To make the vacation of your ward more meaningful and academic oriented, following pages from school books have been incorporated in the holiday homework. We request you to encourage your ward to do these pages on their own under your valuable supervision in the books itself.


Do practice of capital & small letter Aa to Zz in rough notebook.

- Learn Phonics Sounds with the help of Jolly Phonics App
- Make a craft of blend words (br, cl, sh,pl, ch, fl)



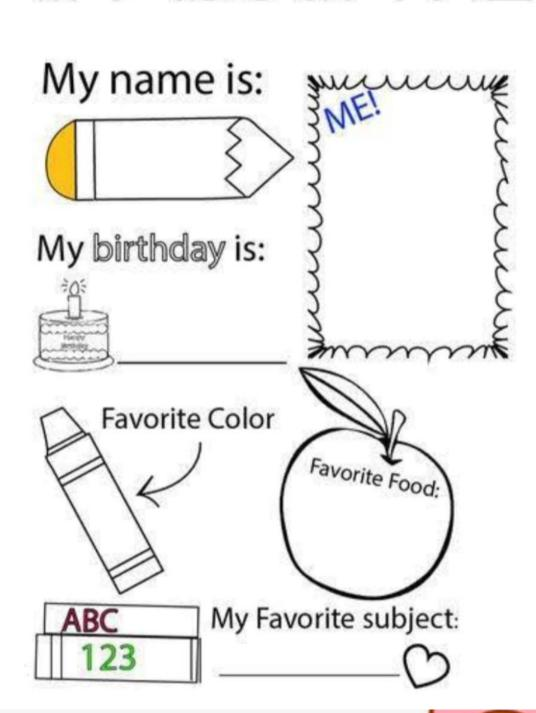
Sharing and Caring

- *Water the plants daily to show careful attitude towards living beings.
- *Greet with a smile when someone comes to your house.
- *Share your toys, eatables and things with sibling and friends.
- *Caring towards birds and animals should be imbibed in child giving water and food to birds and animals.





All About ME!



* Socks Puppet

Children have fun playing around with a puppet and if it is one they create themselves, then his/her joy knows no bounds. Creating puppets by themselves will open up their mind to the world of imagination. You can use material, which is easily available at home and introduce your little ones to the joy of creating with their own hands.




Link: No-Sew Socks Worms

https://youtu.be/zFDf_GCOuOs?feature=shared

https://youtu.be/BJQsO0JNtWE?si=2mBzfFRK8w5NP-



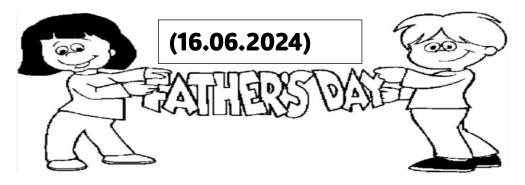
Make a creative table mat using the pastal sheet with measure as mentioned.



12"



On this Father's Day make your Father feel special by making this recipe with your mother and share photographs with class teacher.



CHOCOLATE DESERT:-


Kids will love getting their hands dirty with this fun homemade dessert activity.

INGREDIENTS:-

- 1)Wheat bread(crumbled) 2)Chocolate sauce 3) Sugar syrup
- 4)Fresh cream 5) Cherry (for garnishing)

METHOD:-

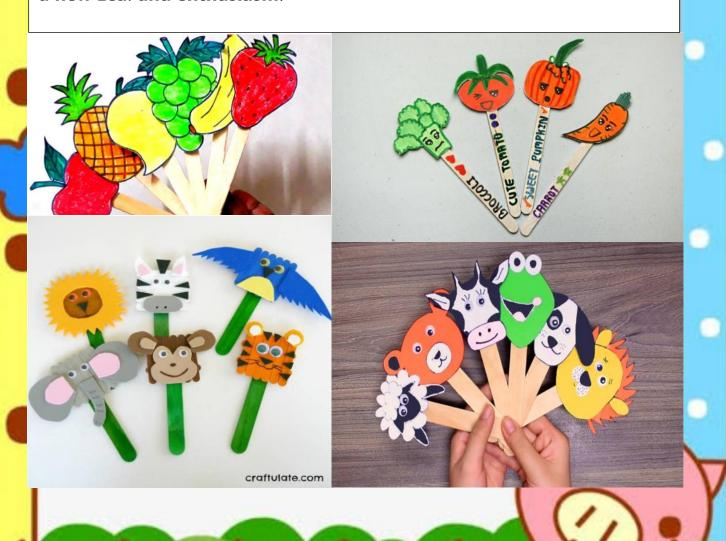
- Take a bowl and add wheat bread (crumbled) into it.
- Add some sugar syrup so that bread gets moist.
- Now add chocolate syrup and make a layer of it.
- Similarly add fresh cream and make another layer of it.
- Repeat the steps and make alternate layers of wheat bread, fresh cream and chocolate syrup.
- Garnish it with cherry and refrigerate it for at least 20 minutes.
 Serve it with love.





- *"My summer Memories"
- *Photographs
- * Ticks of Bus / Train / Aeroplane.
- * Make any 5 stick Puppet of your favourite fruit/ vegetables and learn 5 lines on them.
- * Make any 4 Stick Puppet of wild / domestic /pet animals.

We hope you will enjoy these activities and come back to school with a new zeal and enthusiasm.



Visit to the Zoo with your family and friends and click 5-6 pics and make a collage on A4 size sheet. For reference image has been shared.



Note:-

- Kindly send the compiled holiday homework in a Clear Bag
- Submissions date for holiday homework

:- 8.07.2024